
# SPECIAL ECONOMIC ZONES OF RUSSIA

# 20 YEARS OF DEVELOPMENT



#### **TABLE OF CONTENTS**

GENERAL INFORMATION		MANUFACTURING INDUSTRY	
SEZ Geography	2	08. PROMET FEZ	26
SEZ in numbers	4	09. REFCOOL	28
Plans and prospects until 2030	6	WOOD PRODUCTION	
Current results	8	10. ULTRABUILD MDF	30
PHARMACEUTICS		11. ULTRA DECOR RUS	32
01. VELFARM-M	14	FOOD INDUSTRY	
02. VERTEX	16	12. TOGLIATTI FOOD PROCESSING PLANT	34
03. BIOCAD	18	13. WE FRY	36
MICROELECTRONICS		TOURIST INFRASTRUCTURE	
05. RESONATE PLUS	20	14. GRAND CHALET ALTAY	38
06. LASER SYSTEMS	22	15. XVOЯ MOUNTAIN HOTEL	40
IMPORT SUBSTITUTION IN FPS		16. ZAVIDOVO PARK	42
07. ENGELSSPECTRUBMASH	24		



Leningrad Region

**SEZ Ust-Luga** 

Pskov region

**SEZ Moglino**Novgorod region

SEZ Novgorodskaia

Tver region

**SEZ Emmauss** 

Smolensk region

**SEZ Stabna** 

Moscow region

**SEZ Stupino Kvadrat** 

Moscow region

SEZ Kashira

Kaluga region

SEZ Kaluga

Vladimir region

SEZ Dobrograd-1

Kursk region

**SEZ Third Pole** 

Oryol region

SEZ Oryol

Tula region

SEZ Uzlovaya

Moscow region

SEZ Maximiha

Ivanovo region

**SEZ Ivanovo** 

Vladimir region

**SEZ Vladimir** 

Lipetsk region

**SEZ Lipetsk** 

Nizhny Novgorod Region

**SEZ Kulibin** 

Voronezh region

**SEZ Center** 

Republic of Mordovia

**SEZ System** 

Chuvash Republic

SEZ Novocheboksarsk

Republic of Tatarstan

SEZ Alabuga

Perm Region

SEZPerm

KhMAD-Yugra

SEZ Nyagan

Rostov region

**SEZ Rostovskaya** 

Volgograd region

**SEZ Khimprom** 

Samara region **SEZ Togliatti** 

Sverdlovsk region

SEZ Titanium Valley

Republic of Bashkortostan

**SEZ Alga** 

Astrakhan region

**SEZ Lotos** 

Chechen Republic

**SEZ Grozny** 

Orenburg region

SEZ Orenburgie

Omsk region **SEZ Avangard** 

53 SPECIAL ECONOMIC ZONES



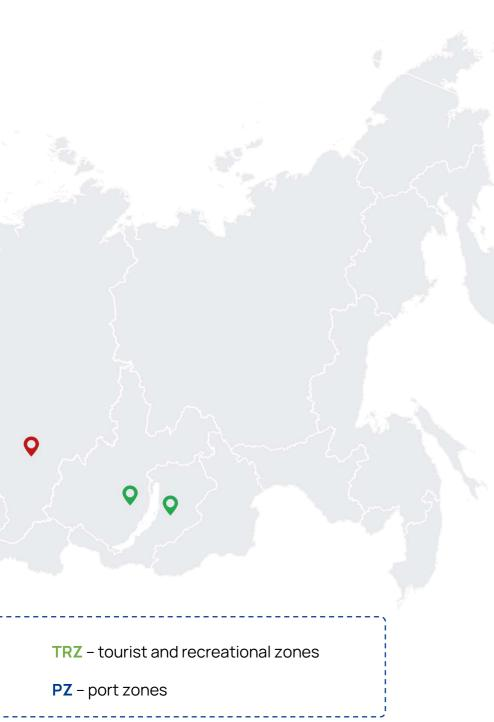
REGIONS OF RUSSIA



Kemerovo region **SEZ Kuzbass** 

Krasnoyarsk Krai SEZ Krasnoyarsk technological valley IPZ - industrial and production zones

**TDZ** – technological development zones



10

Karachay-Cherkess Republic

**SEZ Arkhyz** 

Kabardino-Balkar Republic

**SEZ Elbrus** 

Republic of North Ossetia - Alania

**SEZ Mamison** 

Republic of Ingushetia

**SEZ Armhi and Tsori** 

Republic of Dagestan

**SEZ Matlas** 

Chechen Republic

**SEZ Veduchi** 

Tver region

**SEZ Zavidovo** 

Altai Region

SEZ Turquoise Katun

Irkutsk region

**SEZ Baikal Gate** 

Republic of Buryatia

**SEZ Baikal Harbor** 

**7** TBT

St. Petersburg

SEZ St. Petersburg

Moscow region

SEZ Dubna

Moscow region

**SEZ** Istok

Moscow

**SEZ Technopolis Moscow** 

Republic of Tatarstan

**SEZ Innopolis** 

Saratov region

**SEZ Saratov** 

Tomsk region

**SEZ Tomsk** 



Ulyanovsk region **SEZ Ulyanovsk** 

Astrakhan region

SEZ Olya

#### **SEZ IN NUMBERS**

Special economic zones - territories that the state gives special legal status and economic benefits to attract Russian and foreign investors to priority industries for Russia



\* Data until Q3 2024

>1,3 THOUSAND RESIDENTS

+230 for 2024



#### THE MECHANISM PAID OFF FOR THE STATE



state support (infrastructure and benefits)



**£** 526 bln ₽

state revenues

\*excluding VAT refund by SEZ Ust-Luga

>60 bln₽

net budget revenue

#### **CONTRIBUTION TO GDP FOR 2023**

>1,2 tn₽

due to revenue and taxes

**INVESTED** 

2 tn₽ +636 bln ₽ in 2024

workplaces **CREATED** 

86 ths.

+10,6 ths. in 2024

\*\* 1 USD = 99,09 RUB as of 01/24/2025

#### **SEZ BENEFITS AND PREFERENCES: BUSINESS BENEFITS**

#### **TAX EXEMPTION:**

for the duration of the resident agreement from 0 to 13,5% regional budget

**PROPERTY TAX** 0% for 10 years (for 15 - in SEZ)

 $\begin{array}{ccc} \text{LAND TAX} & 0\% \text{ for } 5 \text{ years} \end{array}$ 

VAT

O% for works and services rendered by SEZ residents

X2 ACCELERATED DEPRECIATION IN IPZ SEZ PPT AND TRZ SEZ

#### **READY INFRASTRUCTURE**

- Water and gas supply facilities, communication networks, heat and power supply are provided
- Production workshop, equipment
- Buildings equipped with technical means of customs control

#### FREE CUSTOMS ZONE REGIME

Duty free import of equipment, raw materials and supplies to SEZ territory

#### **SPECIAL ADMINISTRATIVE REGIME**

- Investor support in single window mode
- Right to lease/purchase land without tendering
- Simplified entry into tax monitoring (without additional documents and contracts)

#### PLANS AND PROSPECTS TO 2030



## AVAILABLE VACANT SPACE FOR RENT WITH AN OPTION TO BUY OUT

12,6 thousand hectares

for the development of industry, technology and logistics


31 thousand hectares

for tourism development

## INFRASTRUCTURE DEVELOPMENT AND REMOVAL OFBARRIERS

- · Pledge of lease rights to state land
- Removal of bans on the production of certain excisable products
- Transfer of forest and agricultural land for tourism SEZs





#### SUPPORT FOR EDUCATIONAL CENTERS

### Establishment of training centers in SEZs similar to Alabuga Polytech and Innopolis

Workforce training thanks to practice-oriented training. Students undergo the theoretical part of training at the educational center, and the practical part at the resident factories

#### Incentivizing residents to switch to tax monitoring

Transfer of resident's accounting to "digital" with online support of the Federal Tax Service to confirm transparency and integrity of the business

- Exempting residents from on-site tax audits
- Accelerate VAT refund by 2 times, applications are generated automatically
- Companies do not make typical mistakes due to tax support

#### **2024 INDICATORS\*** 34 SEZ OF INDUSTRIAL PRODUCTION TYPE



546

residents

+121 in 2024

37,3 ths. workplaces

+4 ths. in 2024

2072<sub>bln P</sub>

revenue

+374 bln ₽ in 2024

260 bln ₽

taxes, customs payments and insurance contributions to the budget


\*excluding VAT refund by SEZ Ust-Luga

**+50 bln ₽** in 2024

1455 bln P

+515 bln ₽ in 2024


private investment



\* As of Q3 2024

#### **2024 INDICATORS\***

#### 7 SEZ OF TECHNOLOGICAL DEVELOPMENT ZONES



572

residents

+64 in 2024

45,9 ths.

workplaces

+6 ths. in 2024

 $652\,\mathrm{bln}\,\mathrm{P}$ 

private investments

+105 bln P in 2024

1540 bln P

revenue

+261 bln ₽ in 2024

266 bln₽

taxes, customs payments and insurance contributions to the budget

+46 bln ₽ in 2024

#### **2024 INDICATORS\***

#### **10 SEZ OF TOURIST AND RECREATIONAL TYPE**



145

residents

+30 in 2024

1,1 ths. workplaces

+48 in 2024

56,4 bln ₽ private investments +12 bln ₽ in 2024

8,2 bln₽

revenue

**+2,1 bln ₽** in 2024

1,1 bln₽

taxes, customs payments and insurance contributions to the budget

\*excluding VAT refund by SEZ Zavidovo

+171 mln. ₽ in 2024



\* As of Q3 2024

## 2024 INDICATORS\* 2 SEZ OF PORT TYPE



61

residents

+15 in 2024

1,4 ths.

Workplaces

+174 in 2024

21,4 bln₽

private investments

+4 bln ₽ in 2024

30,9 bln P

revenue

+8 bln ₽ in 2024

2,2 bln₽

taxes, customs payments and insurance contributions to the budget

+473 mln. ₽ in 2024

#### **LEADERS IN TERMS OF INVESTMENT VOLUME — 2024\***

\* As of Q3 2024



425 bln ₽	"Ust-Luga" Leningrad Region
38 bln₽	" Technopolis Moscow"
24 bln₽	"Dubna" Moscow region
15 bln₽	"Almaz" Saratov region
14 bln₽	"St. Petersburg"
10 bln₽	"Lipetsk" Lipetsk region



#### LEADERS IN TERMS OF THE NUMBER OF CREATED WORPLACES — 2024\*

\* As of Q3 2024



2569	" Technopolis" Moscow
1002	"Dubna" Moscow region
744	"Alabuga" Republic of Tatarstan
641	"Togliatti" Samara region
557	"St. Petersburg."
554	"Center" Voronezh region

#### **PHARMACEUTICS**

Ensuring uninterrupted saturation of the domestic market with medicines

## 01 VELFARM-M

Date of registration 05/22/2018

Production of drugs from proprietary pharmaceutical substances











80+ drugs

#### WHERE USED

Contracts with the Russian
Ministry of Health
> 10 bln P for 2023
Deliveries throughout
Russia, near and far abroad

#### QUANTITY

130 mln. packages per year

#### **BENEFITS**

75% drugs are included in the list of Vital and Essential Drugs120+ drugs on the registry

50+ drugs under development

Invested

10,8bln₽

Jobs created

#### **PHARMACEUTICS**

Ensuring uninterrupted saturation of the domestic market with medicines

## 02 VERTEX

Date of registration 12/13/2010

Production of medicines, cosmetics and dietary supplements



St. Petersburg









**400** drugs and supplements

#### WHERE USED

Deliveries throughout Russia, near and far abroad.Exported to Belarus, Kazakhstan, Uzbekistan, Armenia, Kyrgyzstan, Tajikistan, Mongolia, Turkmenistan, Azerbaijan

#### **NUMBER**

121 mln. packages per year

#### **BENEFITS**

76% drugs on the Vital and Essential Drugs List
1st Place
in terms of growth rate

among the largest manufacturers by sales volume in this industry

**INVESTED** 

10,5 bln₽

Workplaces created

#### **PHARMACEUTICS**

Ensuring uninterrupted saturation of the domestic market with medicines

# 03 BIOCAD

Date of registration 09/10/2010

A full-cycle biotechnology company developing drugs that have no analogues in Russia











68 types of drugs

### 815 mln. Packages a year

**NUMBER** 

#### WHERE USED

Exported to **29 countries**: Latin America, Middle East, Africa, Asia-Pacific, Azerbaijan, Armenia, Belarus and others

#### **BENEFITS**

Treatment of oncological, autoimmune, infectious and other socially significant diseases

**INVESTED** 

51,7 bln₽

Workplaces created

#### **MICROELECTRONICS**

Import substitution of electric grid equipment and technologies

# 05 RESONATE PLUS

Date of registration 08/27/2009


Production of electronic modules and assembly of printed circuit boards



Moscow region









Electronic modules and boards

#### WHERE USED

In leading electronics industries: telecommunications, automotive, medical, LED technology

#### **NUMBER**

180 ths. components per hour

#### **BENEFITS**

The plant is scheduled to reach full capacity in 2025, which will increase the nationwide capacity in the electronics industry by 25%

**INVESTED** 

2 bln ₽

Workplaces created

#### **MICROELECTRONICS**

Import substitution of electric grid equipment and technologies

## 06 LASER SYSTEMS

Date of registration 09/07/2007

Production of high-tech equipment based on in-house laser technologies











3D printers, lidars, alcoramas, space exploration equipment, laser fusion units

#### WHERE USED

Oil and gas industry, metal processing, machine building

#### **NUMBER**

20 units of laser machines a year

#### **BENEFITS**

Import-substituting spare parts for machinery maintenance after foreign companies leave the Russian market.
The product line includes
>200 items

**INVESTED** 

433 mln. ₽

Workplaces created

#### **IMPORT SUBSTITUTION IN FPS**

Equipment for oil and gas industry IMPORT SUBSTITUTION IN FPS

## 07

#### **ENGELSSPECTRUBMASH**

Date of registration 12/26/2016

Production of flexible tubing for the oil and gas industry











Flexible tubing in bunches

#### WHERE USED

Drilling, workover, development and exploration of wells. Exported to Saudi Arabia, Iran, Syria, Algeria, Romania 4,8 ths. tons pipes per year

#### **BENEFITS**

Provides about 75% of the Russian coiled tubing market. Coiled tubing can increase well productivity by 3 times and reduce drilling costs and duration by > 3 times

**INVESTED** 

2 bln ₽

Workplaces created

#### **MANUFACTURING INDUSTRY**

Import substitution in the production of machine tools and equipment



# 08 PROMET FEZ

Date of registration 12/25/2019

Production of office, warehouse, semi-truck racks made of metal and sheet metalworking equipment







Industrial, medical and office metal furniture, racks, safes

#### WHERE USED

Deliveries throughout Russia, CIS countries, Africa, China and the Middle East

#### **NUMBER**

6700 tons furniture per year

#### **BENEFITS**

Import substitution production.
>5,5 ths. nomenclature items

**INVESTED** 

**3,5** bln₽

Workplaces created

#### **METALLURGICAL INDUSTRY**

Import substitution in the production of machine tools and equipment

## 09 REFCOOL

Date of registration 05/29/2017

Manufacture of climatic and refrigeration equipment









Precision air conditioners, refrigeration units, chillers, pumping units

#### WHERE USED

Supply domestic refrigeration and climate control components and equipment. Customers: Russian Railways, Rostelecom, Rosavtodor, Alfa-Bank, Sirius, FSK

#### **NUMBER**

1 ths. units. machines per year

#### **BENEFITS**

Import-substituting production.
80 product models are unified

**INVESTED** 

732 mln ₽

Workplaces created

#### **WOOD PRODUCTION**

Providing the domestic market with domestic furniture

## STE

# 10 ULTRABUILD MDF

Date of registration 01/20/2017

Manufacture of plywood, wooden veneered panels



Kaluga region







Wood fiberboards, melamine coated wood boards

#### WHERE USED

Cooperation with enterprises of furniture industry. Deliveries throughout Russia. Exported to Uzbekistan, Kazakhstan, Iran, Azerbaijan, Armenia, Kyrgyzstan, Tajikistan, Belarus **NUMBER** 

341 ths. m<sup>3</sup> slabs per year

#### **BENEFITS**

Import substitution of materials for wood panel decoration. Full cycle of production of products in demand in the Russian market

**INVESTED** 

22,6 bln₽

Workplaces created

#### **WOOD PRODUCTION**

Providing the domestic market with domestic decorative paper

## 11 ULTRA DECOR RUS

Date of registration 11/16/2020

Production of base paper and paperboard from finished pulp



Kaluga region









Paper and cardboard for wallpaper and furniture

#### **NUMBER**

16,3 ths. tons of decorative paper per year 106 mln. M<sup>2</sup> paper per year

#### WHERE USED

As a raw material in enterprises producing MDF, HDF, particleboard

#### **BENEFITS**

Import substitution of decorative paper, which creates favorable conditions for the development of the furniture industry in Russia.

**INVESTED** 

20,8 bln₽

Workplaces created

#### **FOOD INDUSTRY**

Maintaining stable domestic production to ensure Russia's food security

## 12

# TOGLIATTI FOOD PROCESSING PLANT

Date of registration 06/17/2021

Production of oilseed processing, refining and packing of sunflower oil











Sunflower, soybean, linseed and rapeseed oil

#### **WHERE USED**

**FOOD INDUSTRY** 

#### **NUMBER**

8,8 ths. tons product transshipment volume per year

#### **BENEFITS**

High-tech equipment enables the production of high-quality products and reduces the use of substances harmful to humans and the environment. By 2026, a wharf will be built to export oil and meal along the North-South corridor

**INVESTED** 

13,6 bln₽

**Workplaces created** 

#### **FOOD INDUSTRY**

Ensuring uninterrupted supplies of potatoes to the Russian food market

# 13 WE FRY

Date of registration 01/17/2013

Frozen potato production









Frozen potatoes

170 ths. tons per season

#### **WHERE USED**

They work with farms from 25 regions of Russia. Potatoes are supplied to the largest fast food restaurants in Russia and CIS countries

#### **BENEFITS**

Import substitutes for potatoes in fast food restaurants.
Produce **3.5 mln.** servings of French fries daily

**INVESTED** 

27 bln₽

Workplaces created

#### **TOURIST INFRASTRUCTURE**

Development of domestic tourism



14

# GRAND CHALET ALTAY

Date of registration 10/20/2020

The five-star hotel complex is located on an area of 8.5 hectares on the left bank of the Katun River









visitors
6 299
guests in 2024

NUMBER

204 places
of accommodation

#### **BENEFITS**

Eco-resort with year-round recreation. The complex includes chalet houses and standard hotel rooms. Infrastructure for tourists: cable car, paraglider, excursions, spa, skating rink, swimming pool

**INVESTED** 

1,5 bln₽

Workplaces created

#### **TOURIST INFRASTRUCTURE**

Development of domestic tourism



## 15

## XVOЯ MOUNTAIN HOTEL

Date of registration 07/24/2018

The five-star multifunctional complex is located on an area of 7.4 hectares on the left bank of the Katun River



Altai Territory







**VISITORS** 

**3 474** guests in 2024

NUMBER
120 places
of accommodation

#### **BENEFITS**

The only all-inclusive complex in Altai region. Own medical clinic, yacht club, activities for family vacations with children.

**INVESTED** 

192 mln. ₽

Workplaces created

#### **TOURIST INFRASTRUCTURE**

Development of domestic tourism



# 16 ZAVIDOVO PARK

Date of registration 12/28/2021

A multifunctional all-season recreation complex, including a wide range of entertainment for tourists. The only one in the Central Federal District









**VISITS** 

PLAN

1 mln. guests a year

NUMBER 1130 rooms

#### **BENEFITS**

A protected place on the border of Moscow and Tver regions on the bank of the Volga River. Total area - 2500 ha. 30 km of walking trails, entertainment center with water park -50 000 sq.m, less than an hour from Moscow on the M-11 highway

#### **CONSTRUCTION PERIOD**

2022-2025

**INVESTED** 

29 bln₽

**Workplaces created**